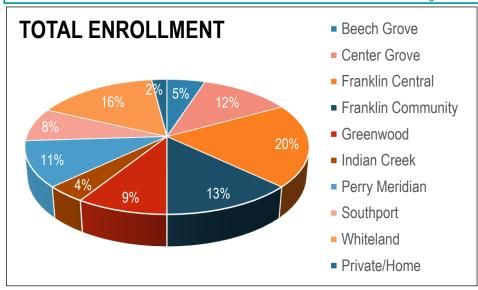
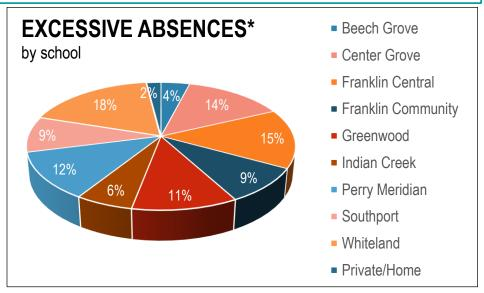
## **ATTENDANCE**

August to November 2020



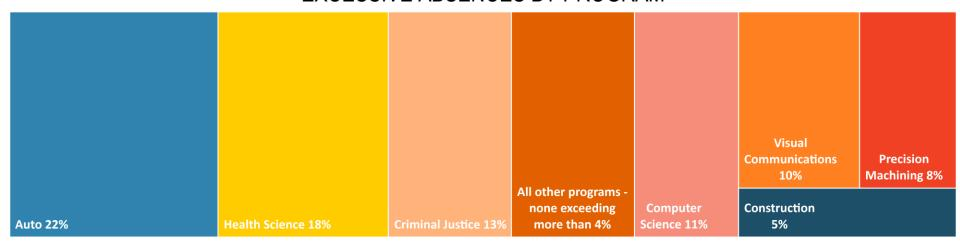


## **AVERAGE MONTHLY ATTENDANCE**

September 91% October 89% November 84% 24% of the students that have excessive absences are one or more F's

23% of the students that have excessive absences have **Special Education** 

## **EXCESSIVE ABSENCES BY PROGRAM**



<sup>\*</sup>Excessive absences defined by 5 or more unexcused days.